

Operating Instructions

KBD-USB Keyboards Version KBD-USB-TB50-* Version KBD-USB-M-* Version KBD-USB-P-* Version KBD-USB-J-*



Operating Instructions Version: Issue:

01.00.03 17.05.2021

Disclaimer

Publisher and copyright holder:

R. STAHL HMI Systems GmbH Adolf-Grimme-Allee 8 D 50829 Köln

Telephone:	(Sales Support)	+49 221 768 06 - 1000
	(Technical Support)	- 5000
Fax:		- 4100
E-mail:	(Sales Support)	sales.dehm@r-stahl.com
	(Technical Support)	support.dehm@r-stahl.com

- All rights reserved.
- This document may not be reproduced in whole or in part except with the written consent of the publisher.
- This document may be subject to change without notice.

Any warranty claims are limited to the right to demand amendments. Liability for any damage that might result from the content of this description or all other documentation is limited to clear cases of premeditation.

We reserve the right to change our products and their specifications at any time, provided it is in the interest of technical progress. The information in the current manual (in the internet and on CD / DVD / USB stick) or in the operating instructions included with the keyboard applies.

Trademarks

The terms and names used in this document are registered trademarks and / or products of the companies in question.

Copyright © 2021 R. STAHL HMI Systems GmbH. Subject to alterations.

Specific markings

The markings in these operating instructions refer to specific features that must be noted.

In detail, these are:

· ·				
A DANGER	This sign alerts users to hazards that will result in death or serious injury if ignored !			
	This sign alerts users to hazards that may result in death or serious injury if ignored !			
	This sign alerts users to hazards that may damage machinery or equipment or result in injury if ignored !			
	Information highlighted by this symbol indicates measures for the prevention of damage to machinery or equipment !			
I NOTICE	Information highlighted by this symbol indicates important information of which particular note should be taken !			
·	· · · · · · · · · · · · · · · · · · ·			
DOCUMENTATION Information highlighted by this symbol refers to a different chapter or section in this manual or other documentation or a web-page !				

Warnings



Caution ! In ambient temperatures exceeding +45 °C the surface of the devices may heat up. Caution when touching !

Table of contents

	Description	Page
	Disclaimer	2
	Specific markings	3
	Table of contents	4
1	Preface	5
2	Keyboard function	5
3	Type allocation	6
3.1	Type marking	6
4	Technical Data	6
5	Conformity to standards	7
6	Marking	7
7	Type code	7
8	Safety information	8
8.1	General Safety Information	8
8.2	Cautionary note	8
8.3	Installation safety information	8
8.4	Safety information for operation	8
8.5	Special conditions	8
9	Mechanical dimensions	9
9.1	Cut-out	9
10	Connections	10
11	Maintenance	10
12	Troubleshooting	10
12.1	Repairs / hazardous substances	10
13	Disposal / Restricted substances	11
13.1	Declaration of substances and restricted substances	11
13.1.1	Declarable substance groups	11
13.1.2	RoHS directive 2011/65/EC	11
13.1.3	IMO Resolution MEPC.269(68)	11
14	Declaration of EC conformity	12
15	Release Notes	13

1 Preface

These operating instructions are intended for the safe installation of the KBD-USB-*. Furthermore, these operating instructions contain all necessary information for assembly and connection of the keyboards.

INOTICE

For the correct operation of all associated components please note, in addition to these operating instructions, all other operating instructions enclosed in this delivery as well as the operating instructions of the additional equipment to be connected !

2 Keyboard function

The type KBD-USB-* keyboards are used to enter data, commands etc. on PCs and similar devices. In particular, they were designed for connection to HMI devices of the IT-xx7 series.

Power supply and data communication takes place via the USB interface. The keyboards are connected with a fixed cable.

Various keyboard versions are available that differ in their layout (German, US English, French, etc.) and in their design (PC keyboard with mouse, trackball, touchpad or with joystick).

The touchpad uses resistive technology and can therefore be operated with a touch pen or with gloved fingers.

The keyboards can be mounted inside a front panel or a desktop housing.

3 Type allocation

Since the beginning of 2013, the T-series devices have been allocated new type names according to the following pattern:

To avoid having to re-write certifications, the names in the certificates remain the same, but the devices receive new names.

In the interest of a clear link between device type and certificate, both device names are listed on the type plate from 01.04.2013 onwards.

3.1 Type marking

Old (certificate)	New
T-Ind-KB-TB*	KBD-USB-TB50*
T-Ind-KB-M*	KBD-USB-M*
T-Ind-KB-P*	KBD-USB-P*
T-Ind-KB-J*	KBD-USB-J*

* = alphanumeric or symbolic characters

```
NOTICE For the exact new device name and model please refer to the type code.
```

4 Technical Data

Function / Equipment	KBD-USB-*	
Power supply	via USB interface	
MTBF	typically 50,000 h at 20 °C [68 °F]	
Interfaces	1x USB for keyboard	
	1x USB for mouse, touch pad, trackball, joystick	
Cable type	standard USB-A	
Cable lengths	usually 1.8 m / [5.91 ft]	
Enclosure	Steel / aluminium, installation enclosure	
Enclosure protection type		
Front	IP65	
Front with trackball module statically IP65, dynamically IP54		
Back IP20		
Keyboard foil Polyester		
Operating temperature range		
Operation	-30 °C +60 °C / [-22 °F +140 °F]	
Storage temperature range	-30 °C +70 °C / [-22 °F +158 °F]	
Relative humidity 10 to 90% at +40 °C / [104 °F], non-condensing		
Dimensions (W x H x D) [mm] / [ft]	581 x 186 x 50 / [1.91] x [0.61] x [0.16]	
Weight [kg] / [lbs] 3.0 / [6.6]		

5 Conformity to standards


The KBD-USB-* keyboards comply with the following standards and directives:

Electromagnetic compatibility					
Directive 2014/30/EU					
EN 61000-6-2 : 2005 + AC : 2005	Immunity				
EN 61000-6-4 : 2007 + A1 : 2011	Emission				
	Low voltage directive				
Directive	2014/35/EU				
EN 62368-1 : 2016	Audio / video, information and communication				
IEC 62368-1 : 2014	technology equipment - Safety requirements				
RoHS directive					
2011/65/EU	Classification				
EN IEC 63000 : 2018	Technical documentation for the assessment of electrical and electronic products with respect to the restriction of hazardous substances				

6 Marking

Manufacturer	R. STAHL HMI Systems GmbH	
Type code	KBD-USB-TB50* / KBD-USB-M* / KBD-USB-P* /	
	KBD-USB-J*	
CE classification:	C € 0158	

7 Type code



Product type:

Description	
Version	
Keyboard with integrated trackball	
Keyboard with integrated stainless steel trackball	
Keyboard with integrated mouse	
Keyboard with integrated touch pad	
Keyboard with integrated joystick	
Lanugage: German (QWERTZ)	
Language: American (QUERTY)	
Language: French (AZERTY)	
Language: French, Belgian version (AZERTY)	
Lanugage: German, Swiss layout	
Language: Spanish	

8 Safety information

8.1 General Safety Information

- All relevant accident prevention regulations and the rules for electric installations have to be observed during installation, maintenace and operations. All persons involved in installation, commission, maintenance and repairs of this device and its accessories must be qualified accordingly and must have familiarised themselves with this manual and any associated documentation.
- National safety and accident prevention rules apply.
- Use the device for its intended purpose only.
- No changes to the device are permitted. The enclosure may only be opened by R. STAHL HMI Systems GmbH.

8.2 Cautionary note

This is an EN 55022 Class A product. In a domestic environment this product may cause radio interference in which case the user may be required to take adequate measures.

8.3 Installation safety information

- The national assembly and installation rules and the generally accepted technical rules must be observed. The device and its accessories must be connected and operated according to applicable standards, directives and installation guidelines. Only qualified personnel or personnel that has been instructed accordingly are allowed to install the device.
- Only appropriate tools must be used for the installation.
- The keyboards must be earthed via the bolt at the back of the device.
- We recommend you use screened cables with the keyboards. Routing of the cable may reduce performance.
- Before operating the keyboard you must ensure that it has been installed according to regulations and that its cables are undamaged.

8.4 Safety information for operation

 Operate the keyboard only if it is clean and undamaged. If the keyboard is in any way damaged, do not touch it to avoid injury. In the case of any damage that may compromise ingress protection (e.g. cracks, holes or broken components) the keyboard must be taken out of commission immediately. Before the device is recommissioned the damaged components must be replaced.

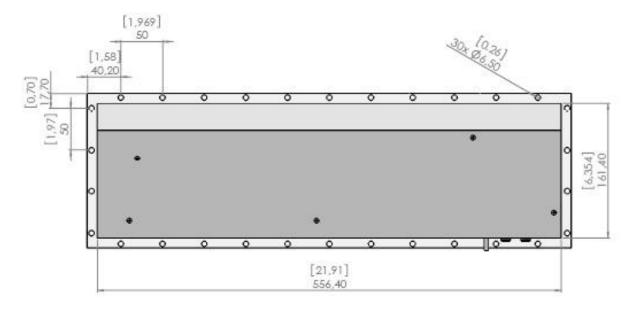
8.5 Special conditions

Equipotential bonding must be established for the external circuits of the accessories to be connected, e.g. display, keyboard or pointer device.


9 Mechanical dimensions

Dimensions in mm, [inch]









10 Connections

Keyboard X72

Cable	Colour	Signal name	Definition
1	Red	+ UB	Power supply +UB
2	White	D-	Data cable D-
3	Green	D+	Data cable D+
4	Black	GND	Power supply GND

Trackball X73, mouse X94, touchpad X95, joystick X96:

Cable	Colour	Signal name	Definition
1	Red	+ UB	Power supply +UB
2	White	D-	Data cable D-
3	Green	D+	Data cable D+
4	Black	GND	Power supply GND

11 Maintenance

Because the transmission of the keyboards remains reliable and stable over long periods of time, regular adjustments are not required.

System maintenance should focus on the following:

a. Housing damage

) NOTICE

- b. Front membrane damage
- c. All cables and lines are properly connected and undamaged

12 Troubleshooting

Repairs may only be carried out by specially trained staff who are familiar with all basic conditions of the applicable user regulations and – if requested – have been authorized by the manufacturer.

12.1 Repairs / hazardous substances

An error description must be enclosed with any units returned to R. STAHL HMI Systems GmbH for repairs.

Remove all material residues. Please pay particular attention to the seal grooves and slits where material residues may be lodged. We have to ask you not to return a unit if you are unable to completely remove any hazardous substances. We shall bill you for any costs arising from insufficiently cleaned keyboards, such as disposal or damage to persons (chemical burns, etc.).

13 Disposal / Restricted substances

Disposal of old electric and electronic devices, packaging and used parts is subject to regulations valid in whichever country the device has been installed.

For countries under the jurisdiction of the EU the corresponding WEEE directive applies.

The devices are classified according to the table below:

Directive	WEEE II directive 2012/19/EU	
Valid	from 2018-08-15	
Category	SG4 Large equipment >50 cm	

R. STAHL HMI Systems GmbH meets the requirements of directive 2012/19/EU (WEEE) and is registered under the number DE 15180083.

We shall take back our devices according to our General Terms and Conditions.

13.1 Declaration of substances and restricted substances

The present declaration is based on the procedure described in the international standard and directives as listed in the table below:

- IEC 62474 : 2018 (DIN EN IEC 62474 : 2019-09)
- (EG) Nr. 1907/2006 (REACH)
- Directive 2011/65/EU (RoHS)
- Resolution MEPC.269(68) "International Maritime Organization" (IMO); particularly "2015 Guidelines for the Development of the Inventory of the Hazardous Materials" (IHM)

13.1.1 Declarable substance groups

Component	Designation	Mass (g)	Declarable Substance Groups and Substances (IEC 62474 database)	CAS Nr.	Mass %	Exemption (acc. to directive)
-	-	-	No SVHC material existing	-	-	-

13.1.2 RoHS directive 2011/65/EC

The devices meet the requirements of RoHS Directive 2011/65/EU.

13.1.3 IMO Resolution MEPC.269(68)

The devices meet the requirements of the MEPC.269(68) Resolution of the "International Maritime Organization" (IMO), in particular the "2015 Guidelines for the Development of the Inventory of the Hazardous Materials" (IHM).

14 Declaration of EC conformity

EU-Konformitätserklärung

EU Declaration of Conformity Déclaration de Conformité UE



R. STAHL HMI Systems GmbH • Adolf-Grimme-Allee 8 • 50829 Köln, Germany erklärt in alleiniger Verantwortung, declares in its sole responsibility, déclare sous sa seule responsabilité,

dass das Produkt: that the product: que le produit:

Typ(en), type(s), type(s):

Bedien- und Beobachtungsgeräte Operating and Monitoring Devices Consoles de commande et de visualisation

IT-467-..., IT-567-..., IT-667-... IT-477-..., IT-577-..., IT-677-... IT-487-..., IT-587-..., IT-687-... KBD-USB-TB50... KBD-USB-M... KBD-USB-M... KBD-USB-J... KVM-*

mit den Anforderungen der folgenden Richtlinien und Normen übereinstimmt. is in conformity with the requirements of the following directives and standards. est conforme aux exigences des directives et des normes suivantes.

Richtlinie(n) / Directive(s) / Directive(s) Kennzeichnung, marking, marquage:		Norm(en) / Standard(s) / Norme(s)
Niederspannungsrichtlinie Low Voltage Directive Directive Basse Tension	2014/35/EU 2014/35/EU 2014/35/UE	DIN EN 62368-1:2016, IEC 62368-1:2014 (Second Edition)
Produktnormen nach RoHS-Richtlinie (2011/65/EU): Product standards according to RoHS Directive:		EN IEC 63000:2018

Für spezifische Merkmale und Bedingungen siehe Betriebsanleitung. For specific characteristics and conditions see operating instructions. Pour les caractéristiques et conditions spécifiques, voir le mode d'emploi.

Normes des produit pour la Directive RoHS:

Köln, 2020-12-17

J. Düren

Ort und Datum Place and date Lieu et date

Technical Director

i.V. A. Jung

A. Jung (/ Ex Representative

20161770022 Konformitätserklärung IT-xx7.docx

Page 1/1

15 Release Notes

The chapter entitled "Release Notes" contains all the changes made in every version of the operating instructions.

Version 01.00.00

• Original version of the operating instructions

Version 01.00.01

- Revision of "Disclaimer"
- Change of address and telephone numbers
- Addition of warning re. surface temperature
- Revision of "Conformity to standards"
- Adaption section "RoHS directive" with device conformity
- Replacement of Declaration of EC Conformity
- Text and layout corrections

Version 01.00.02

- Inclusion of chapter "specific markings"
- Changing of all markings according to the new definition
- Changing warning "surface temperature", moved into section "Specific markings"
- Addition of values of the imperial measurement systems
- Addition of RoHS directive in "Conformity to standards"
- Adaption of section "Disposal" according to the current WEEE directive
- Deletion of chapter "Front panel resistance"
- Formal changes

Version 01.00.03

- Changing layout cover
- Changing disclaimer, new mail addresses
- Removal of reference to "Online Manual" in "Preface"
- Adaption of "Conformity to standards"
- Removal of "digits of the serial number stand for the year of manufacture" in "General Safety Information"
- Adaption and changing of section "Disposal" and "Material declaration"
- Renew EU declaration of conformity
- Adaption address field verso
- Formal changes

R. STAHL HMI Systems GmbH Adolf-Grimme-Allee 8 D 50829 Köln

- T: (Sales Support) (Technical Support)
- F:
- E: (Sales Support) (Technical Support)

+49 221 768 06 - 1000 +49 221 768 06 - 5000 +49 221 768 06 - 4100 sales.dehm@r-stahl.com support.dehm@r-stahl.com

<u>r-stahl.com</u> <u>exicom.de</u>

